Cupertino Amateur Radio Emergency Service

Topic: Forms for Field Responders

Speaker: Jim Oberhofer KN6PE, EC Cupertino ARES

Date: Thursday, 02 December 2010, 19:30

Event: Cupertino ARES meeting, Orientation Training

Forms for Field Responders



Agenda

- Why all this paperwork?
- Where you can find the forms
- Looking at specifics
 - ICS 214 ... Unit Log
 - ICS 213 ... Message Forms
 - ICS 309 ... Communications Log
 - COES 105 ... PSA Log
 - COES 106 ... PSA Rollup Log



Why all the paperwork?

Reason #1 – Operational Execution Consistency

For CARES, CERT, and MRC,

- 1. Forms are used as guides to ensure we have consistency with how we perform our volunteer response mission from event to event. We practice with the things we use when we respond.
- 2. The forms capture the latest in our thinking on how we respond. After each event (drill or activation), forms are occasionally updated to reflect learnings from the event so that subsequent events are more efficient.

Why all the paperwork?

Reason #2 – Reporting Requirements

The SEMS California Code of Regulations states...

- 2450(a) Any city, city and county, or county declaring a local emergency for which the governor proclaims a state of emergency, and any state agency responding to that emergency shall complete and transmit an after action report to OES within ninety (90) days of the close of the incident period as specified in the California Code of Regulations, section 2900(j).
- 2450(b) The after action report shall, at a minimum, be a review of response actions taken, application of SEMS, suggested modifications to SEMS, necessary modifications to plans and procedures, identified training needs, and recovery activities to date.
- CARES is required to submit its documentation to the City to be included in the after City's official After Action Report as an input into the After Action Report.
- CARES also creates After Action Reports from its drills as a means to capture what worked, what didn't work, and what we need to do to improve the response

Why all the paperwork?

Reason #3 – Money

Most agencies have policies like this... (i.e.: U.S. Coast Guard)...

- 1. This instruction provides the <u>policies and procedures for reimbursements</u> to the Coast Guard for disaster relief services provided pursuant to tasking by the Federal Emergency Management Agency (FEMA) under the Stafford Act.
- 4a. The Coast Guard will **seek appropriate and timely reimbursement for all expenses incurred** in support of an authorized Stafford Act disaster relief effort.
- 4b. By agreement, the Coast Guard may only bill FEMA for the incremental costs of personnel, services, and material directly related to the authorized relief effort. Incremental cost as they relate to FEMA tasking are those expenses that are incurred solely as a result of FEMA tasking.
- 4d. Appropriate <u>documentation must be maintained</u> to support all requests for reimbursements. Special care must be taken throughout the emergency response period to <u>maintain logs</u>, <u>formal records</u>, <u>and file copies</u> of all expenditures to show clear and reasonable accountability for reimbursement.

Ref: http://www.uscg.mil/directives/ci/7000-7999/CI_7300_8.pdf

Who needs what forms?

	Field Responders	NCS	Radio Room
ICS-211b Check-in		Х	х
ICS-213 Message Form	X	Х	Х
ICS-214 Unit Log	Х	X	Х
ICS-214a-OS Personal Unit Log	X		
ICS-309 Communications Log	X	Х	Х
COES-201 NCS Log		Х	
COES-105 PSA Field	X		
COES-106 PSA Rollup	X		Х
COES-205 ISA Rollup			Х



http://www.cupertinoares.org/ccc/forms



About Cupertino Citizen Corps | Links | Forms | Training | Pandemic | General Info

The following forms are used by Cupertino ARES/RACES, Cupertino's CERT, and MRC teams when responding to events throughout the city. All forms below are in PDF format. For a source copy of the forms, please contact kn6pe @ arrl.net.

Form Name	Version
CERT / Ark Forms	
COES100 - Org Chart	May-2008
COES101 - Assistance Request	080519
COES102 - Help Desk Control No Assignment Log	8.080405 (UPDAT
COES103 - Planning & Intel Section Event Log	080519
COES104 - Operations Section Event Log	080519
COES105 - Situation Status / PSA	080519
COES106 - Situation Status Rollup / Tracking	080519
COES107 - T-Card (Cupertino version)	
COES108 - Missing Person Form	6.060504
COES121 - Check-in/Check-out	
COES122 - Inventory Form	
COES123 - Logistics Order Form	
COES134 - Logistics Receipt Form ARES/RACES	

http://www.cupertinoares.org/ccc/forms



About Cupertino Citizen Corps | Links | Forms | Training | Pandemic | General Info

The following forms are used by Cupertino ARES/RACES, Cupertino's CERT, and MRC teams when responding to events throughout the city. All forms below are in PDF format. For a source copy of the forms, please contact kn6pe @ arrl.net.

Form Name	Version
ARES/RACES Forms	
COES201 - Net Control Log	060722
COES105 - Preliminary Safety Assessment, Field	080519
COES106 - Situation Status Rollup / Tracking	080519
COES204 - Preliminary Safety Assessment, Rollup	060722
COES205 - Infrastructure Safety Assessment, Rollup	071114
COES210 - After Action Report Format	060722
ICS309 -Communications Log	100505
MRC Forms	
COES109 - Patient Registration Log	090801
COES110 - Patient Care Report	0508 UPDATED
COES111 - Minor Injury Form	090801
COES112 - Logistics Report	1.0608 UPDATED
COES113 - Secondary Assessment Worksheet	1.0508 UPDATED
ICS206 - Medical Plan	BASARC 3/98
NHAMCS-100 - Ambulatory Medical Care	8-18-2004

http://www.cupertinoares.org/ccc/forms



About Cupertino Citizen Corps | Links | Forms | Training | Pandemic | General Info

The following forms are used by Cupertino ARES/RACES, Cupertino's CERT, and MRC teams when responding to events throughout the city. All forms below are in PDF format. For a source copy of the forms, please contact kn6pe @ arrl.net.

Form Name	Version
General Use Forms	
ICS201 - Incident Briefing (short form)	060307
ICS201 - Incident Briefing (page 1, page 2, page 3, page 4)	BASARC 3/98
ICS202 - Incident Objectives	7/06
ICS204 - Assignment List	7/06
ICS205 - Incident Radio Communications Plan	060307
ICS207 - Organization Chart	BASARC 3/98
ICS211B - Check-in Log	080521
ICS213 - Message Form	
ICS213 - Message Form, Santa Clara County RACES	06/28/07 UPDATED
ICS214 - Unit Log (print 1st 2 pages only)	060722
ICS214a-OS - Personal Unit Log (print 1st 2 pages only)	000601 UPDATED
ICS219 - T-Card	
SAR100 - General Briefing, Generic Incident	BASARC 1/96
SAR100a - General Briefing, Missing Person	BASARC 1/96
SAR104 - Team Assignment	BASARC 1/96
SAR110 - Team Debriefing	BASARC 1/96

ICS-214 Unit Log ICS-214a-OS Personal Unit Log

Purpose: The Unit Log records details all activities. These logs provide the basic reference from which information is extracted to be included in the after-action report.

- 1. Every person in the EOC or <u>field unit team</u>, with a responsibility for the Disaster Response, should fill out an ICS-214 (if a member of a team) or ICS-214a-OS (if operating individually).
- 2. ICS 214 should be used by the Team Leader to record all pertinent operational milestones and decisions that are made.
- 3. The Unit log is a chronological, free-form record, and can be filled in in a narrative manner.
- 4. At the end of the operational period, the unit log is passed to the incoming shift relief, Field shift supervisor, or CARES Shift Supervisor.
- 5. At the end of the incident, all unit logs become part of the official incident record.



ICS-214 Unit Log

- **1. Incident Name** Ask your Incident Commander or Emergency Manager.
- 2. Date Prepared MM/DD/YY
- 3. Time Prepared hhmm
- **4. Unit Name -** Your function (Logistics / Supplies, Ops/MRC, Communications, etc).
- **5. Unit Leader** Your EOC or Field Supervisor. If you are a function leader, put your own name here.
- **6. Operational Period** HH:MM to HH:MM. This is the period of time for which this log is kept. Could be 1 hour to 24 hours.

ICS 214 UNIT LOG 060722	1. INC	DENT	NAME	2. DATE PREPARED	3. TIME PREPARED
4. UNIT NAME/DESIGNATOR			NIT LEADER (NAME AND POSITION)	6. OPERATION	AL PERIOD
		7.	PERSONNEL ROSTER ASSIGNED		
NAME			ICS POSITION	TEAM/A	GENCY.

- 7. Personal Roster Assigned List of the individuals assigned to this Operating Location and team, include ICS or other Position name, and Agency or organization with which they are affiliated.
 - If you are in an EOC Use these spaces to keep names and phone numbers of people with whom you are in frequent contact.
 - If you are a Field Responder list other people (Name, Position, Organization) working within your specific function.



ICS-214 Unit Log

- 8. Activity Log List all major milestones, occurrences, decisions, notes, and observations pertinent to the Event at this Operating Location. Include:
 - Time Time you received information, made decision, etc.
 - Major Events Items such as Reporting for duty and ending shift.
 - People who made promises to you.
 People to whom you made promises.
 - Anything that would help your next shift know what's going on.
 - Use additional pages as needed.
 - Write page ___ of ___ on each page before turning in to Planning and Intelligence Section Chief.
- **9. Prepared By** Name and signature of the person filling in the form.



		8. ACTIVITY LOG
TIME		MAJOR EVENTS
		•
		•
		•
		•
		•
		· ·
CS 214	9. PF	EPARED BY

ICS-214a-OS Unit Log

- **1. Incident Name** Ask your Incident Commander or Emergency Manager.
- Operational Period The time interval for which this form applies
- 3. Individual Name your name
- ICS Section the Section to which you are assigned
- **5. Assignment Location** Your location.
- 6. Activity Log Enter the time and briefly describe each significant occurrence or event (e.g., task assignments, task completions, injuries, difficulties encountered, etc.)
- Activity Log name and title of the person completing the log

Date Time - Enter date (month, day, year) and time prepared (24-hour clock)



1. Incident Name	2. Operational Perio	2. Operational Period (Date / Time)		
	From:	To:		INDIVIDUAL LOG ICS 214a-OS
3. Individual Name	4. ICS Section	5. Assignme	ent / Location	
6. Activity Log			Pag	ge of
Time	Ma	ajor Events	•	
<u> </u>				
7. Prepared by:		Date / Time		
INDIVIDUAL LOG	June 20	200		ICS 214a-0

COES-105 Sit Stat/PSA Log

Purpose: The PSA Field Log records your findings uncovered when performing a Preliminary Safety Assessment.

- 1. CARES uses the COES 105 for the PSA assessment, the first activity we perform during an infrastructure shaking event.
- 2. CERT uses the COES 105 to capture neighborhood status.
- 3. COES 105 should be used by individuals to record their observations on...
 - (i) Injuries,
 - (ii) Structural damage,
 - (iii) Fires,
 - (iv) Hazards, and
 - (v) Access problems.



COES-105 Sit Stat/PSA Log

		tatus / PSA Form d Neighborhoods, CARES Preliminary Safety Assess	ment		Control No:	CUP32
Asses	ssment Date/time:	12/4/2010, 1045		Street: Woodhill Court, Pinebrook (Between: and:	Court	
Perfo	Performed by: Jim O KN6PE		Map Grid (Chamber Map): G5			
Comr	Command Post Location:		Number of Units Surveyed: 46			
Ref	Category	Subcategory	Count	Notes/Addresses (use back of page if ne	cessary)	
4.4	Injuries Miner	Able to walk away from the incident				

- Assessment Date/Time When the PSA was performed.
- 2. Street: Between location, or street boundary
- 3. Performed by usually your name
- Map Grid See the Cupertino Chamber map coordinates
- Command Post Location For CERT, the location from where the PSA team was dispatched.
- **6. Number of Units Surveyed** Total number of structures surveyed Cupertino

COES-105 Sit Stat/PSA Log

7. For each Category...

- Record counts of identified conditions
- Identify address, other information for specific critical conditions found.
- Use back of form if more space is needed.
- CARES: Transmit the results by group (PSA example)
- CERT: submit forms to Arks or Fire Stations for roll-up and action

8. Status Report Logged

 ARK use only: various hand-offs to different functions for information tracking

9. Note the Change

"Fire" is broken out separately.



Ref	Category	Subcategory	Count	Notes/Addresses (us
1.1	Injuries, Minor	Able to walk away from the incident	5	,
1.2	Injuries, Delayed	Regular breathing, and Capillary refill <2 sec, and Answers questions, responds to commands	0	Address:
1.3 Injuries, Immediate		Rapid Breathing >30/min, or capillary refill >2 sec, or Confused, disoriented OR TRAPPED		Address: 11322 Pinebrook
1.4	Injuries, Presumed Dead	Unconscious, no respiration	0	Address:
2.1	Structure, Light Damage	Superficial Damage Broken Windows Cracked or fallen plaster Main damage is to contents	24	
2.2	Structure, Moderate Damage	Large amount of cracking on exterior Small cracks around doors and foundations No outward sign of structural damage	3	Address:
2.3	Structure, Heavy Damage	Partial or full collapse Building is off foundation Structural damage to the building	0	Address:
3.1	Fire	Fire, Any situation, note if extinguished	0	Address:
4.1	Hazards	Gas Leaks	2	Address: 11532, 11542 Woo
4.2	Hazards	Sewer Leaks	0	Address:
4.3	Hazards	Water Main Breaks	1	Address: 1234 Pinebrook Co
4.4	Hazards	Electrical Power, Lines Down. Power in the neighborhood?	0	
5.1	Access	Roads blocked Other Obstructions	0	
		PS Desk Logged Doc Unit Completed DES104 COES103		Rollup

COES-106 PSA Rollup Log

Purpose: The COES 204 PSA Rollup Log records the individual PSA results from CARES field members.

- 1. CARES uses the COES 204...
 - (i) in the EOC Radio Room to receive and record the results of individual PSA reports.
 - (ii) by CARES members in the Field when assigned to locations (i.e.: Fire Stations) where walk-up CERT members may deliver individual PSA reports.
- 2. CERT uses the COES 106 for Sit Stat/PSA Rollup at the ARKs and organized neighborhoods



COES-106 PSA Rollup Log

Field Responder to EOC

1. For each PSA Report,

i. the Originator will send the following...

- Report Control No: CARES Message Number
- Map Coord: Cupertino Chamber Grid number
- Number of Homes surveyed
- Counts for each category block

ii. the Receiver will record the following...

Time Received: hh:mm

2. Status Report Logged

 ARK use only: various hand-offs to different functions for information tracking



COES 106 Situation Status - PSA Rollup/Tracking Form

	080519 For use by Organized No Closed Date/Time:			
	Submitted by: Call Sign:	W6TDM	KN6PE	
	Report Control No: Message ID:	CUP30	CUP32	
	Time Received:	1038	1045	
	Map Grid:	В3	G5	
	Number of homes surveyed:	21	46	
Ref	Category			
1.1	Injuries, Minor	10	5	
1.2	Injuries, Delayed	0	0	
1.3	Injuries, Immediate OR TRAPPED	0	1	
1.4	Injuries, Presumed Dead	0	0	
2.1	Structure, Light Damage	3	24	
2.2	Structure, Moderate Damage	1	3	
2.3	Structure, Heavy Damage	0	0	
3.1	Fire, Any situation	0	0	
4.1	Gas Leaks	0	2	
4.2	Sewer Leaks	1	0	
4.3	Water Main Breaks	1	1	
4.4	Electrical Power,	0	0	
5.1	Roads blocked	0	0	

Info passed to City by:

Received by:

COES-106 PSA Rollup Log

CERT to Field (CARES)

1. For each PSA Report,

CARES collects PSA reports in the field...

- Cert will drop off the PSA form to the CARES member
- CARES will record the PSA entries on the COES 204.
- Ensure all fields are filled in
- CARES marks the COES 105 form as received, give back to the CERT member

2. Send the PSA rollup report

- CARES Field Responder will transmit a block of reports to the EOC at the discretion of the Field Responder
- Closed date/time: mark when the entry was transmitted to the EOC.



COES 106 Situation Status - PSA Rollup/Tracking Form

	Closed Date/Time:		
	Submitted by:		+
	Call Sign:		
	Report Control No:		
	Message ID:		
	Time Received:		
	Map Grid:		
	Number of homes		\top
	surveyed:		
Ref			
1.1	Injuries, Minor		
1.2	Injuries, Delayed		
1.3	Injuries, Immediate		+
	OR TRAPPED		
1.4	Injuries, Presumed Dead		
2.1	Structure, Light Damage		
2.2	Structure, Moderate		\top
	Damage		
2.3	Structure, Heavy		
	Damage		_
3.1	Fire, Any situation		
4.1	Gas Leaks		
4.2	Sewer Leaks		\top
4.3	Water Main Breaks		\top
4.4	Electrical Power,		+
5.1	Roads blocked		+

Received by:

ICS-213 Message Form

Purpose: The ICS 213 Message Form records a message to be transmitted from one person or organization to another, and can originate either in the Field or the EOC.

- 1. There does not appear to be any standard Message form
- 2. While the forms may look different, there is specific information that must be captured...
 - From
 - To
 - Subject
 - Message Number
 - Priority
 - Date/Time
 - Message Text
 - Signed by



ICS-213 Message Form

Within the Cupertino EOC

1. Cupertino OES has adopted a commercial message form...

Multi-part color copies

2. Fields and information that need to be added are:

- From:


- To:

– Subject:

Message Number

Message Priority

Date/Time





ICS-213 Mes **City to County**

- 1. Santa Clara County is requesting cities to submit messages to **County OES with this form**
- 2. The required fields:
 - Message number
 - Severity
 - Msg Handling Order
 - Message Requests to
 - To, From: Position and Location
 - Subject
 - Message
- 3. County MACs need to prepare to use this form when taking a MAC assignment!
- 4. This form also has been implemented in PacForms (for packet)

_								
ME	SSAG	E FORM		hen Receivin		N	Asg.#	When Sending Msg
		Press Hard; Print Clearly	Msg	g.: Sender's n	nsg. #			Receiver's msg. #
1	k for instructions)							
Date:	(MM/DD/YY) ¹	Situation Severity (Vone)4	Msg. H	andling O	rder (√one) ⁵	Message I	Requests You To
l .		□ EMERGENCY		☐ IMMEDIATE			TAKE A	ACTION (✓one)
/	/	(e.g., Life Threat)	((As Soon as l	Possible	e)	☐ Yes	□ No
Time:	(24 hour clock)	□ URGENT		RIORITY			REPLY	
		(e.g., Property Threat)		(Less Than C	ne Hou	ır)		by 🗆 No
	001 to 2400	□ OTHER		OUTINE				YOUR INFO.
2:00 PM=	(12+2) = 1400 Hrs	(All others)		(More Than				ion required)
	ICS Positi	on: (required) ⁷			ICS.	Position:	(required)	a
To:	Location:	(required) ⁹		From:	Loca	tion: (re	equired) 9	
						•		
	Name: (op	tional)			Nam	e: (optio	nal)	
	Telephone	#:(optional)		-	Tele	phone #:	(optional)	
					L			
SUBJ	ECT: 10							
REFE	RENCE (e.s	g., Number of earlier msg.): 11_						
l .		, when, where needed; how	. 1	-44				ED MCC BDIES
Messa	age: (wnat	, when, where heeded; nov	v iong; co	піасі паш	e anu	рпопе п	umber) KE	EF WISG BRIEF
								
								
AC	TION TAK	EN: 13 (For use by Originator /	Recipient)	▶ USE SEF	PARAT	E MESS	AGE FORM I	F SENDING REPL
CC:	☐ Man	agement		Planning		☐ Logist	ics 🗆	Finance
One	erator Use C							
		or Sent (vone)		Operato	r Call	Sign:		
	elephone	☐ Dispatch Center		Operato		_		
	OC Radio	☐ FAX ☐ Couri	er	<u> </u>				
	mateur Rac	dio 🗖 Other		Date:			Tin	ie:
	ing (Sent): 15	4	#	DI AND	IINIC	Anim (Inc.)	-1 C	
M	essage Origina	tor: Send the top copy (white) to	radio, yello	w to PLAINN	und, re	tam the pr	nk copy for yo	ui reference.

Radio: After sending, complete Disposition info., retain white copy for file in radio.

Incoming (Received): 15


Radio: After receiving, complete Disposition info., route the top copy (white) to the Addressee, yellow to PLANNING, retain pir

ICS-213 Message Form

Ad-hoc Field "Message Forms"

- 1. You should anticipate that field messaging will be extensive.
- 2 You are encouraged to "Keep it Simple" with a message form solution, for example ...

Note Pad



Index Cards

	From	Msg#			
a \	То	Date/Time			
Side		Pri			
Front	Message:				
L	This is the message that needs to be				

written down Watch the details

Reply

Write down the reply on the back of the card. If it is going back to the originator, deliver it to him/her.

Back Side

Message Handling

4a. Precedence (Priority)

- *Emergency* <u>Life-threatening</u>: Situations, reports, and updates that might directly result in deploying or prioritizing resources for an incident involving life-saving efforts. When in doubt, **DO NOT** use this designation.
- Urgent Property threatening: Situations and reports of new threats, revised flood projections, wind direction changes in a major fire, and reports of additional damage from earthquake aftershocks suggesting additional rescue efforts or surveillance.
- Routine most everything else; PSA reports, correspondence between agency representatives, material and logistics messages, routine resource requests, shift planning, relief requests, etc.
- **Health & Welfare** Includes welfare inquiries




ICS-309 Communications Log

- Purpose: The ICS-309 Communications Log is filled out by any operator assigned to a location performing any type of communications.
- This form provides a fairly complete log of the radio events occurring at or affecting the assigned location.
- Start your ICS-309 Communications Log at the beginning of your operational period at whatever time the event starts.
- Report results of welfare checks.



ICS-309 Communications Log

- Activation # The number is assigned by the EOC for this event.
- 2. Date/Time Prepared
- 3. Operational Period Identify the time period that is covered by your shift.
- 4. Assignment/Location Assigned by the Incident Commander.
- Operator Name Your name, and call sign
- Station ID This may be your Tactical Call or your Physical Assignment.





ICS 309 Communications Log

- 7. LOG The log consists of the Time that an event occurred.
- 8. Time Use Military time... 24-Hour Clock.
- From The station originating the message.
- 10. To The station receiving the message.
- Subject subject of the message.
 Include the message ID if assigned.
- At 24:00, your log will end, next log will start 00:00.

сомми	NICATIO	NS LOG	Activation # CUP-10-27		TIME PREPARED: 0800				
FOR OPERA 0800 - 16	TIONAL PER	RIOD#	ASSIGNMENT/LOCATION: Seven Springs ARK						
I	RATOR NAM	E (LOGISTICS	;):	STATION I.D. Seven Springs ARK					
LOG									
STATION I.D.									
TIME	FROM	то	SUBJECT						
0815 E	OC KN	6PE CUP	45, request info or	staffing					
0824 K	N6PE EO	C CUPO	P047, reply with staffing info						
0831 E	ос	Health	& Welfare check						
PAGE_OF_									
						REV 96/04/22			



Next Steps

- Think about how you will manage the paperwork at your assignment.
- Get a clip-board, flip-board, folders, or other means to organize the paper that you will have to touch.
- Get the latest version of the forms... here and the website http://www.cupertinoares.org/ccc/forms
- The Arks have a cache of some forms, not all.
- Be prepared to run out (it will happen) and create your own on the fly (improvise!).
- Refer to the Field Communications Operations Manual as a reference.





